

Model # BARK-400SM



9/26/2019 Page 1 of 12



1675 Locust Street Red Bud, IL 62278 Phone: 618-282-8200 Fax: 618-282-8202

WARRANTY & TERMS

WARRANTY: 5 Year Limited Warranty on Thermoplastic/Canine coated elements.

Bark Park guarantees all items for one full year to be free of defects in workmanship or materials when installed and maintained properly. We agree to repair or replace, any items determined to be defective. Items specifically not covered by this warranty include vandalism, man made or natural disasters, lack of maintenance, normal weathering or wear and tear due to public abuse.

ORDER INFORMATION: When ordering please include a brief description of all items. Be sure to include colors for Canine coated and powder coated surfaces. To assist Bark Park in entering orders properly, please fax or mail orders on your standard purchase order form. Quotes are good for 30 days.

SPECIFICATIONS: Due to Bark Park's continuous product improvement, we reserve the right to change specifications when necessary without notice.

PRICING: Bark Park strives to keep pricing as low as possible. However, should we encounter increases in our costs that are simply too large to absorb, we reserve the right to increase prices without notice.

TERMS: Approved accounts net 30 days. Initial order requires payment in full before shipment. A finance charge of 1-1/2% per month will be applied to all delinquent accounts. We accept VISA, MASTERCARD and AMERICAN EXPRESS.

FREIGHT CHARGES: Terms of sale are F.O.B. factory. Bark Park will prepay and add the freight to the invoice if requested to do so. All weights are approximate.

Damages or loss in transit is the responsibility of the carrier, whether visible or concealed. It is the responsibility of the recipient to assure that the order is received complete. Before signing the delivery receipt, inspect the shipment immediately and completely. Note any damages or shortages on the bill of lading. Damage reports must be filed within 10 days. Bark Park is NOT responsible for damages or loss in transit. Title to all goods passes to the customer at the time of shipment. Bark Park will assist in filing claims if the freight arrangements were made by Bark Park at your request.

CANCELLATIONS AND RETURNS: Cancellations are only accepted with approval of Bark Park. No merchandise shall be returned without a Return Goods Authorization number which is issued by customer service. Any authorized merchandise must be carefully packed and received in saleable condition. A restocking charge of up to 25% will be applied to all returned goods when the error is not the fault of Bark Park. All returns must be shipped freight prepaid.

9/26/2019 Page 2 of 12



SAFETY WARNINGS & EQUIPMENT INSPECTION

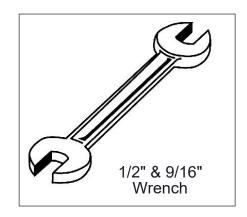
- Owners and installers please note these safety warnings and make use of this checklist on a regular basis.
- Follow installation instructions when erecting equipment.
- Ground surfaces around equipment should be restored as needed. Concrete footings should never be exposed. Surface depth should comply with ASTM and CPSC specifications.
- Check for and repair damage caused by wear or vandalism, a major factor in injury causing situations.
- All protruding bolts should be covered or cut off and finished smooth. Sharp edges on pipes should be capped or removed. Check for bent, broken, or severly worn pipe, and replace.
- All equipment should be free of rust and repainted whenever necessary to deter rusting.
- We provide our customers with layout sheets and installation instructions. Please keep on file the specifications sheet that contains the listing of every part used.
- Never add components not intended for use with this product.
- Regular maintenance is necessary in this and all park and recreational equipment to insure the safety of the user.
- Note: Proper maintenance of equipment requires regular tightening of all bolts, nuts, and setscrews.
- Note: Regular checking of all parts, castings, etc. should be made. If a part is broken or worn, it should be replaced immediatly.
- Check to be sure all fittings are tight and that bars and pipes do not move.
- Replace all worn S-hooks. S-hooks must be completely closed. Failure to close S-hooks can result in serious injury to the user.
 NEVER reuse S-hooks.
- Test for free movement of swing hanger and other moving attached parts.
- Check for worn chains and replace them.
- A soft resilient surface should be placed under all swings extending at least twice the height of the top rail both front and back.

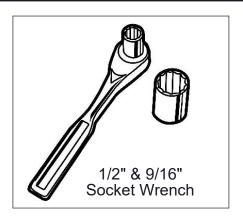
9/26/2019 Page 3 of 12

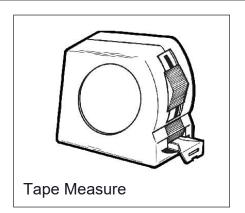
HARDWARE 5/16" x 1-1/4" Machine Bolt 3/8" x 1" Machine Bolt 5/16" Washer 3/8" Washer 5/16" Kep Nut bárkþárk. canîne coat www.barkparkproducts.com Bark Park 800-45-ULTRA

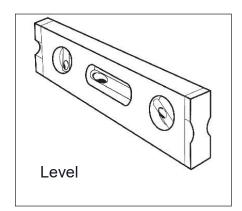
9/26/2019 Page 4 of 12

TOOLS REQUIRED











Bark Park

800-45-ULTRA

www.barkparkproducts.com



9/26/2019 Page 5 of 12

BARK PARK PRODUCT SPECIFICATIONS

BARK 400SM Surface Mounted King of the Hill

Planking: 12 gauge sheet steel. 7 gauge x 1-1/2" flat bar understructure. Electrically MIG welded. 1" x 2" rectangular steel tubing is bolted to top surface to create steps.

Coating: Oven fused functionalized polyethylene copolymer-based thermoplastic. Fluidized bed coating application with superior mechanical performance, impact resistance and UV-stability. Steel walking planks feature BarkPark's proprietary CanineCoat™, a thermoplastic coating that has been specially developed to provide superior slip-resistant traction for dog's paws.

Frame: 1-5/8" O.D. x 14 gauge pre-galvanized structural steel tubing.

Frame Coating: Electrostatic powder coated application oven cured.

Bark Park

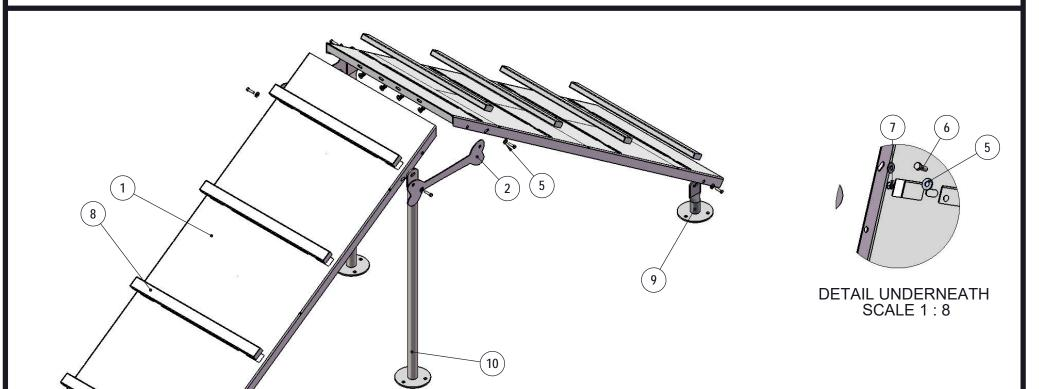
Hardware: All stainless steel hardware fasteners.

Dimensions: Outside to outside dimensions are 127 ½" long x 30" wide x 48" tall.





COMPONENTS



Recommended Surface Mount Hardware: 3/8" x 3-1/2" Concrete Expansion Anchor Bolts (Not Included)

ITEM NO.	PartNo	DESCRIPTION	BARK-400 SM/QTY
1	T-01-08-0021	King of the Hill Plank	2
2	T-01-08-0012	bone brace	2
3	33-02-0008	3/8" Flat Washer (SS)	16
4	33-06-0056	3/8" x 1" Machine Bolt (SS)	16
5	33-02-0007	5/16" SS Washer	24
6	33-05-0028	5/16" x 1 1/4" Machine Bolt (SS)	12
7	33-03-0012	5/16" Kep Nut (SS)	12
8	T-01-08-0022	bark park step strip	8
9	P-01-08-0125	Bark Park Leg SM 6 5/8"	4
10	P-01-08-0126	Bark Park Leg SM 42 1/2"	2

bark park

Bark Park

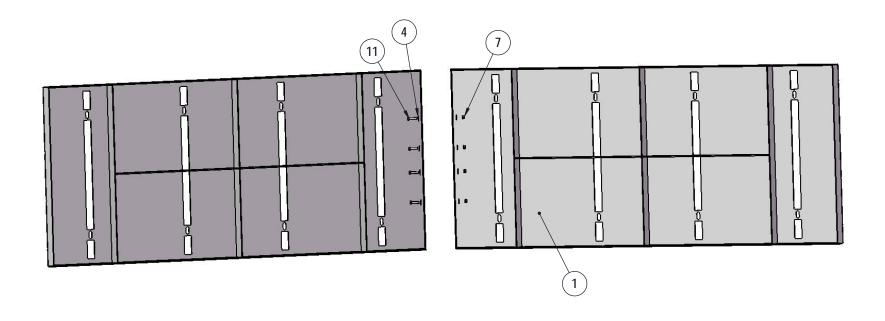
800-45-ULTRA

www.barkparkproducts.com



9/26/2019 Page 7 of 12

STEP 1



Bolt King of the Hill Planks together using specified hardware. (This is done best laying on its side.)



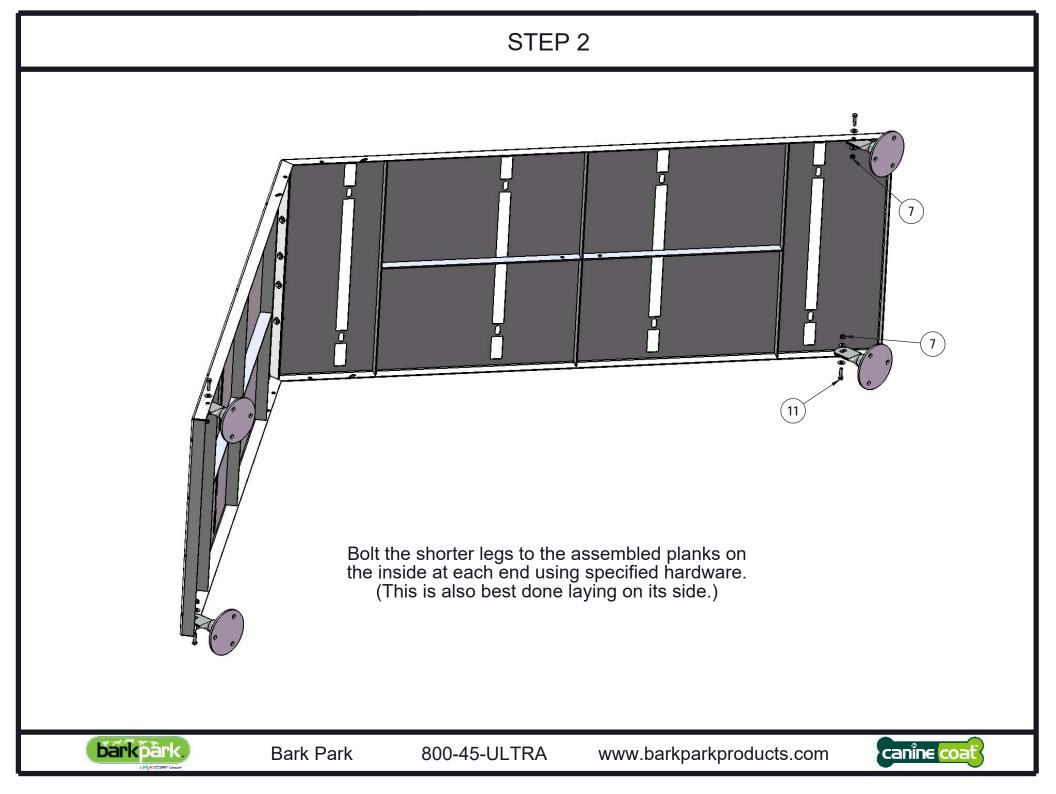
Bark Park

800-45-ULTRA

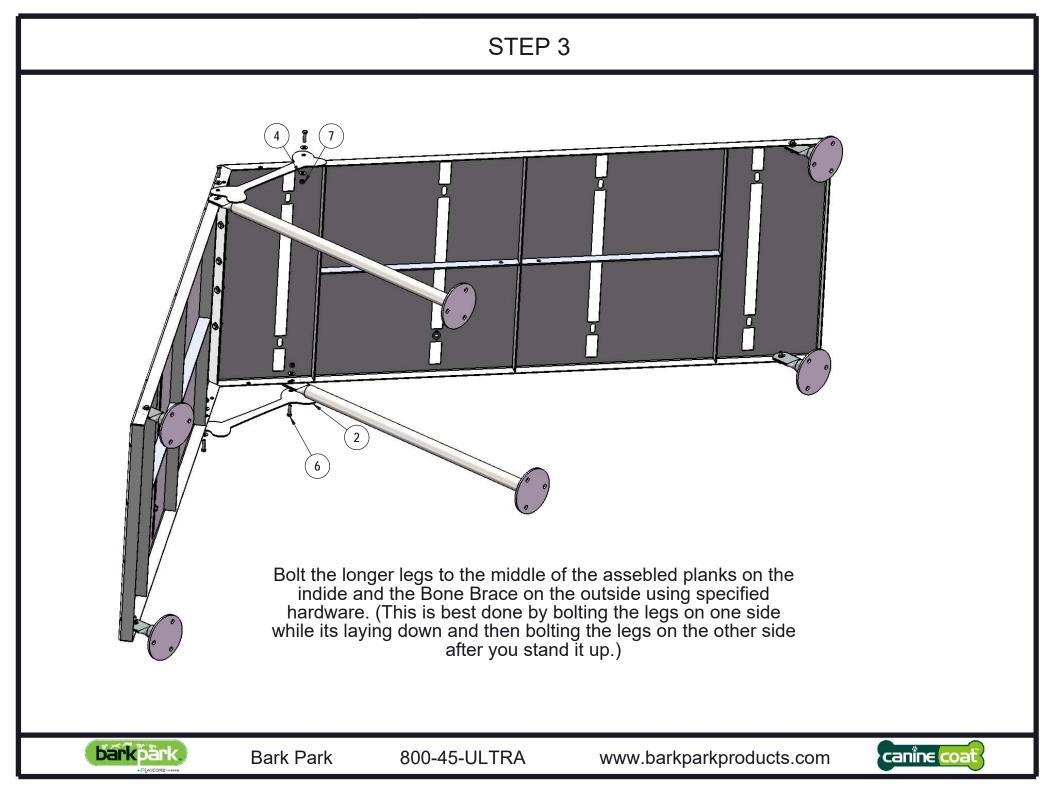
www.barkparkproducts.com



9/26/2019 Page 8 of 12



9/26/2019 Page 9 of 12



9/26/2019 Page 10 of 12

STEP 4 (8) (1)3 9 10 Attach the Step Strips using specified hardware. bárkþárk. canîne coat Bark Park www.barkparkproducts.com 800-45-ULTRA

9/26/2019 Page 11 of 12

