NB-0315ASTD

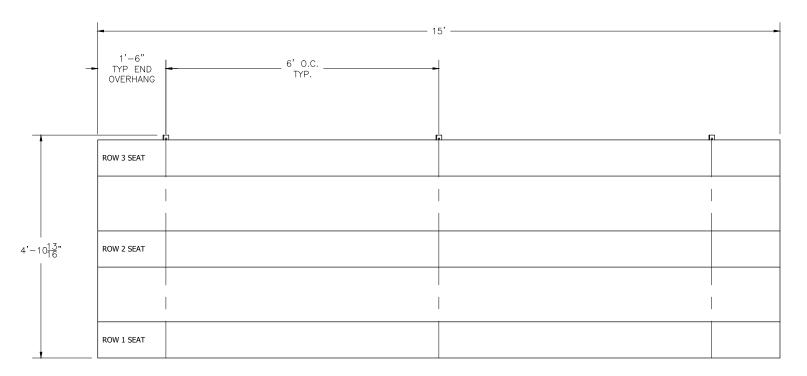
NON ELEVATED 3 ROW x 15'-0" BLEACHER

National Recreation Systems, Inc.

1300-D AIRPORT NORTH OFFICE PARK FORT WAYNE, IN 46825

CS.1 — COVER SHEET
TD.1 — BLEACHER SEATING PLAN
FP.1 — FOUNDATION PLAN
BA.1 — BLEACHER ASSEMBLY
AP.1 — ANCHORING PLAN
PF.1 — PLANK & FRAMING PLAN

BLEACHER TOP VIEW



This drawing and all information contained herein is the property of NATIONAL RECREATION SYSTEMS, INC. and is not to be reproduced without express written permission of this manufacturer. We assume no responsibility for unauthorized use of this drawing. National Recreation Systems, Inc. is not responsible for local permits and occupancy requirements.

National Recreation Systems, Inc.

1300-D AIRPORT NORTH OFFICE PARK FORT WAYNE, IN 46825

SCALE: N.T.S.

DATE: 6/26/17

TITLE:

3 ROW x 15'-0" BLEACHER SEATING PLAN

BLEACHER MODEL #: NB-0315ASTD

DRAWN BY:

IMP

DRAWN BY:

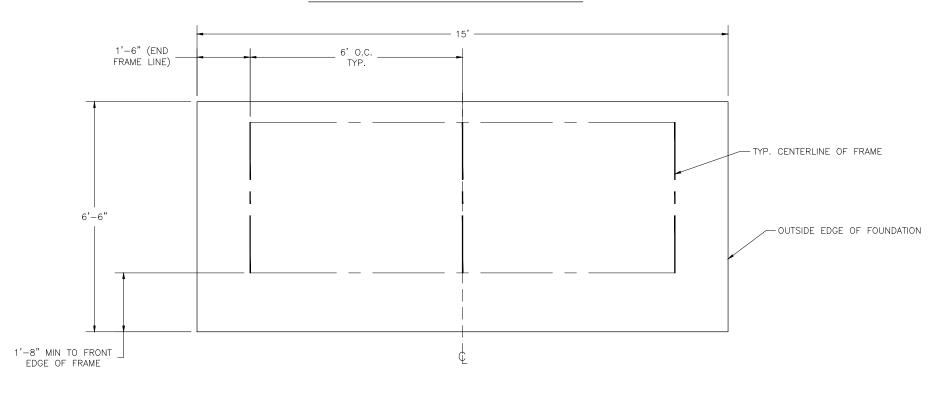
IMP

DRAWN BY:

IMP

TD.

LOCATE FRAMES ON FOUNDATION



* MINIMUM FOUNDATION AREA SHOWN. DEPENDING ON LOCAL SOIL CONDITIONS, BLEACHER CAN BE INSTALLED ON A CONCRETE PAD OR FOOTERS, OR ATTACHED TO 2x6 TREATED LUMBER GROUND SILLS AND PLACED ON COMPACTED STONE, ASPHALT, OR ANY OTHER SMOOTH, SOLID, LEVEL SURFACE. CONSULT YOUR LOCAL CONCRETE CONTRACTOR TO DETERMINE PROPER CONCRETE SPECIFICATIONS FOR YOUR LOCAL SOIL AND WEATHER-RELATED CONDITIONS. THE BEARING SURFACE MUST BE CAPABLE OF SUPPORTING A MINIMUM OF 660 POUNDS PER LINEAR FOOT. TO MEET LOCAL CODES, BLEACHERS WILL NEED TO BE ANCHORED. ANCHORING SYSTEMS FOR ALL SURFACE TYPES ARE AVAILABLE - CONTACT YOUR BLEACHER SALES REPRESENTATIVE FOR MORE INFORMATION.

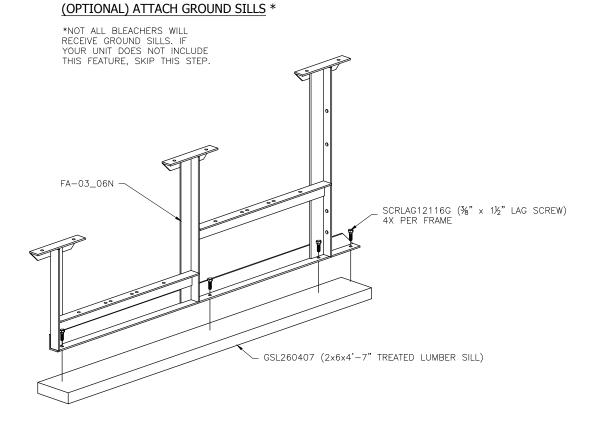
This drawing and all information contained herein is the property of NATIONAL RECREATION SYSTEMS, INC. and is not to be reproduced without express written permission of this manufacturer. We assume no responsibility for unauthorized use of this drawing. National Recreation Systems, Inc. is not responsible for local permits and occupancy requirements.

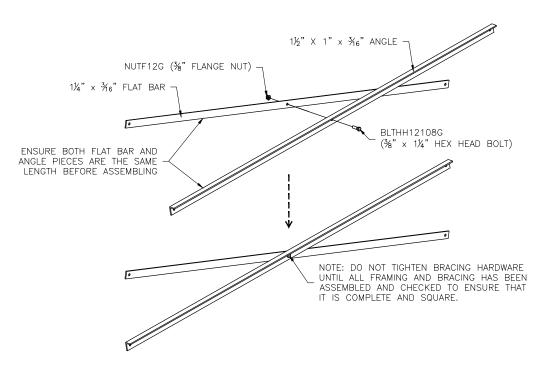
National Recreation Systems, Inc. 1300-D AIRPORT NORTH OFFICE PARK FORT WAYNE, IN 46825

			· ·
	SCALE: N.T.S.	REVISION:	DRAWN BY:
ıl	DATE: 6/26/17		IIVIF
	TITLE:		
3.	$3 \text{ ROW} \times 1$	5'-0" BLEACHER FOUND	ATION PLAN
	BLEACHER MODEL #:	7.1.5.A.C.T.D.	DRAWING NUMBER:

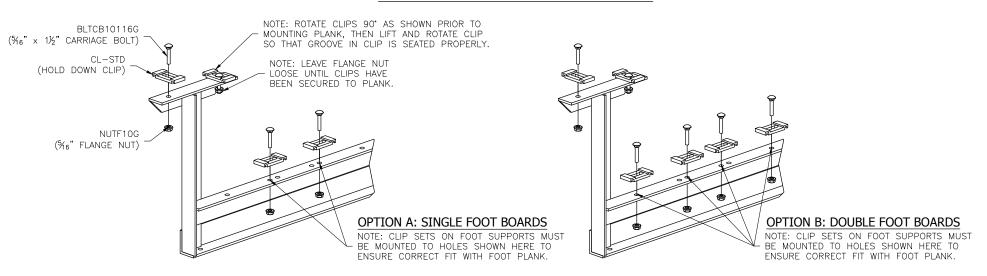
NB-0315ASTD

PRE-ASSEMBLE X-BRACE PAIR(S)





ONCE FRAMING IS COMPLETE, PRE-ASSEMBLE CLIP SETS ON BLEACHER FRAMES



This drawing and all information contained herein is the property of NATIONAL RECREATION SYSTEMS, INC. and is not to be reproduced without express written permission of this manufacturer. We assume no responsibility for unauthorized use of this drawing. National Recreation Systems, Inc. is not responsible for local permits and occupancy requirements.

National Recreation Systems, Inc.

1300-D AIRPORT NORTH OFFICE PARK FORT WAYNE, IN 46825

SCALE: N.T.S. REVISION: DRAWN BY:

DATE: 6/26/17

TITLE: 3 ROW X 15'-0" FRAMING & CLIP SET PREPARATION

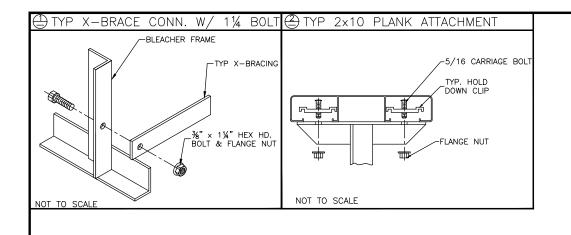
BLEACHER MODEL #: DRAWING NUMBER:

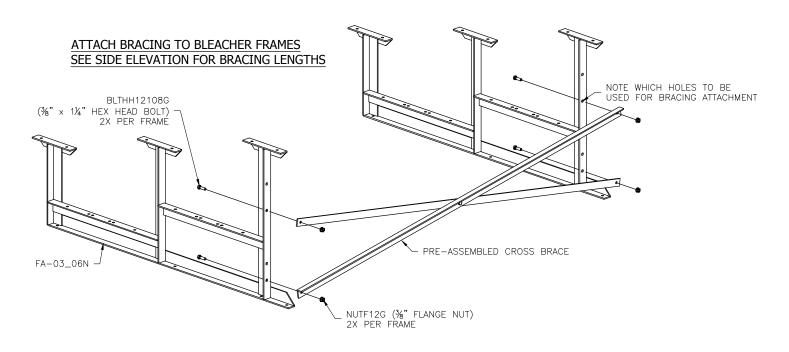
NB-0315ASTD

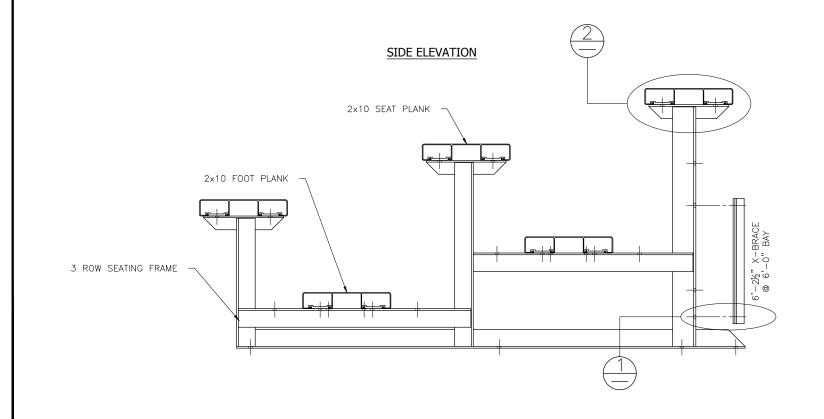
BLEACHER MODEL #: DRAWING NUMBER:

RAWING NUMBER:

RAWING NUMBER:







This drawing and all information contained herein is the property of NATIONAL RECREATION SYSTEMS, INC. and is not to be reproduced without express written permission of this manufacturer. We assume no responsibility for unauthorized use of this drawing. National Recreation Systems, Inc. is not responsible for local permits and occupancy requirements.

National Recreation Systems, Inc. 1300-D AIRPORT NORTH OFFICE PARK FORT WAYNE, IN 46825

SCALE: N.T.S. REVISION: DRAWN BY: IMP

TITLE: 10 ROW Y 15'-0" FRAMING ASSEMBLY

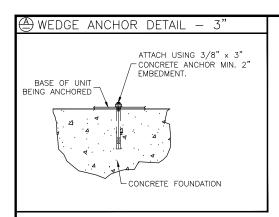
10 ROW X 15'-0" FRAMING ASSEMBLY

BLEACHER MODEL #: DRAWING NUM

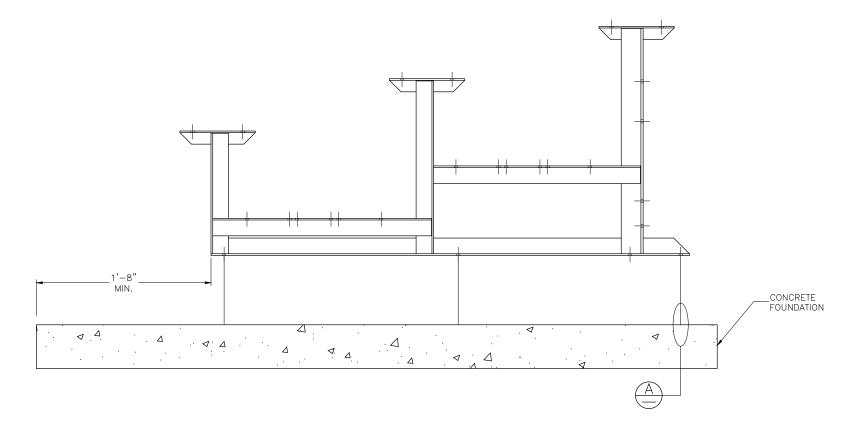
DRAWI

NB-0315ASTD

DRAWING NUMBER: BA.



(OPTIONAL) ANCHOR BLEACHER TO CONCRETE FOUNDATION *

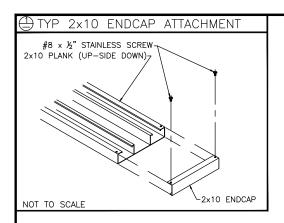


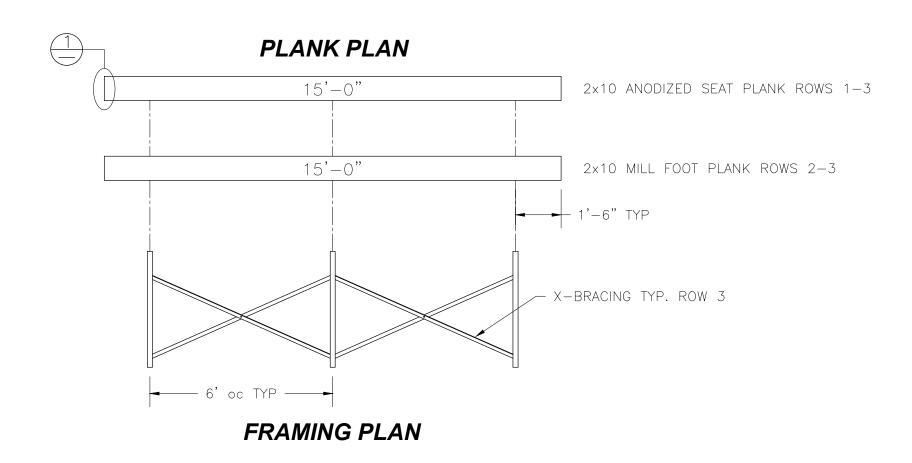
This drawing and all information contained herein is the property of NATIONAL RECREATION SYSTEMS, INC. and is not to be reproduced without express written permission of this manufacturer. We assume no responsibility for unauthorized use of this drawing. National Recreation Systems, Inc. is not responsible for local permits and occupancy requirements.

National Recreation Systems, Inc. 1300-D AIRPORT NORTH OFFICE PARK FORT WAYNE, IN 46825 SCALE: N T S REVISION: DRAWN BY:

						,	
SCALE:	N.T.S.		REVISION:		DRAWN BY		
DATE:	6/26/17	7				IMP	
TITLE:		3 ROV	V CONCRETE	ANCHORING	PLAN		
BLEACH	ER MODEL #:	NB-C	0315ASTD		DRAWING I	NUMBER:	AP.1

* CONCRETE WEDGE ANCHORS NOT INCLUDED WITH ALL UNITS. IF USING OTHER ANCHORING SYSTEM, SKIP THIS STEP AND REFER TO INSTRUCTIONS SPECIFIC TO THE ANCHORING SYSTEM PURCHASED FOR YOUR UNIT. SEE PRINT FP.1 (INCLUDED IN THIS PACKET) FOR GENERAL CONCRETE FOUNDATION SPECIFICATIONS.





This drawing and all information contained herein is the property of NATIONAL RECREATION SYSTEMS, INC. and is not to be reproduced without express written permission of this manufacturer. We assume no responsibility for unauthorized use of this drawing. National Recreation Systems, Inc. is not responsible for local permits and occupancy requirements.

National Recreation Systems, Inc.

1300-D AIRPORT NORTH OFFICE PARK FORT WAYNE, IN 46825

SCALE: N.T.S. REVISION: DRAWN BY: IMP

TITLE: 3 ROW x 15'-0" BLEACHER PLANK & FRAMING PLAN

BLEACHER MODEL #: DRAWING NUMBER: