NB-0327ASTD

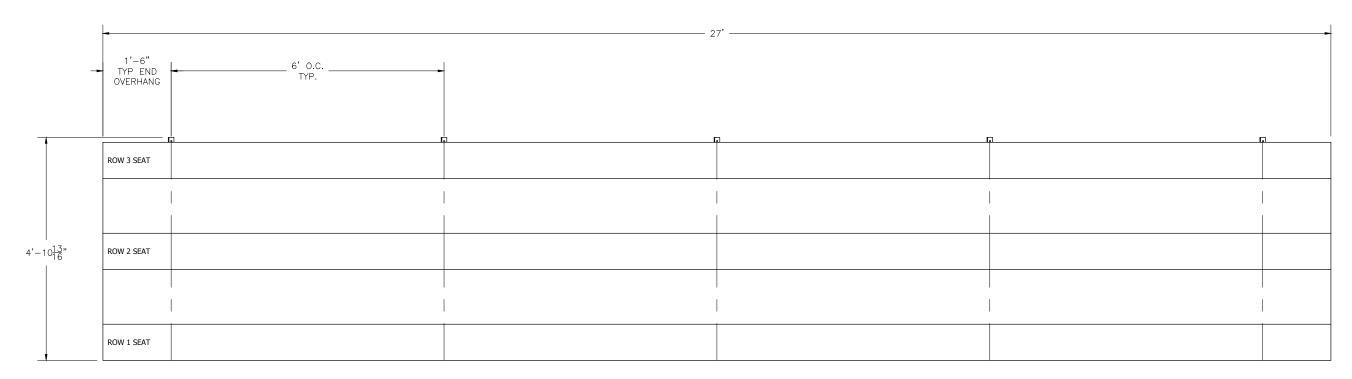
NON ELEVATED 3 ROW x 27'-0" BLEACHER

National Recreation Systems, Inc.

1300-D AIRPORT NORTH OFFICE PARK FORT WAYNE, IN 46825

CS.1 — COVER SHEET
TD.1 — BLEACHER SEATING PLAN
FP.1 — FOUNDATION PLAN
BA.1 — BLEACHER ASSEMBLY
AP.1 — ANCHORING PLAN
PF.1 — PLANK & FRAMING PLAN

BLEACHER TOP VIEW



SECTION GROSS ACTUAL NO. OF NET LENGTH SEATS SEATS ROWS SEATS 18.00 18.00 3 54 **NET SEATS** WHEELCHAIR SPACES TOTAL NET SEATING CAPACITY (BASED ON 18" PER SEAT)

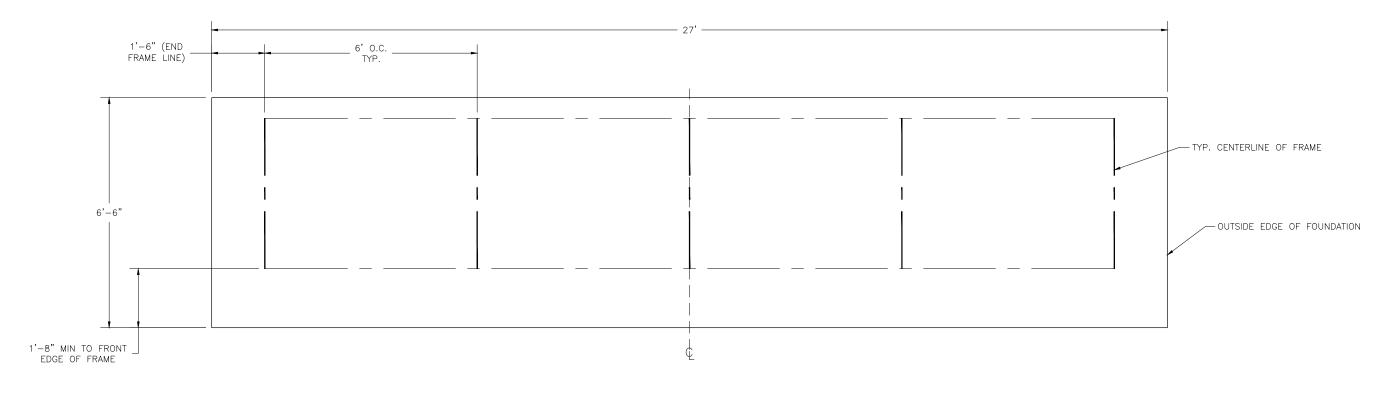
This drawing and all information contained herein is the property of NATIONAL RECREATION SYSTEMS, INC. and is not to be reproduced without express written permission of this manufacturer. We assume no responsibility for unauthorized use of this drawing. National Recreation Systems, Inc. is not responsible for local permits and occupancy requirements. for local permits and occupancy requirements.

National Recreation Systems, Inc.

1300-D AIRPORT NORTH OFFICE PARK FORT WAYNE, IN 46825

SCALE:	N.T.S.			REVISION:			DRAWN	BY: IMP	
DATE: 1	0/20/	16						IIVIF	
TITLE:									
	3	ROW	Χ	27'-0"	BLEACHER	SEAT	ING	PLAN	
BLEACHER	MODEL #:	NID)327ASTF			DRAWIN	NG NUMBER:	TD 1
		IND	<u> </u>	132/A31L)				I D. I

LOCATE FRAMES ON FOUNDATION



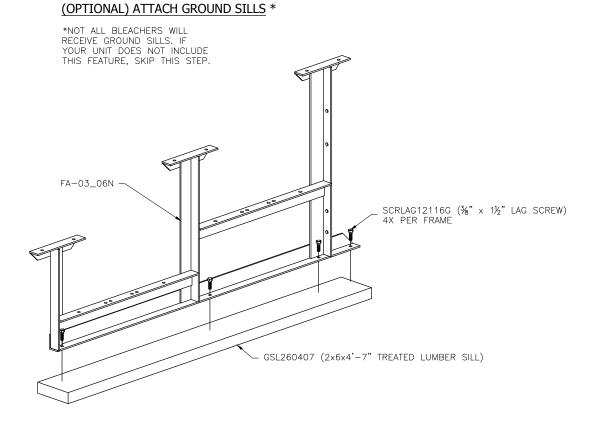
* MINIMUM FOUNDATION AREA SHOWN. DEPENDING ON LOCAL SOIL CONDITIONS, BLEACHER CAN BE INSTALLED ON A CONCRETE PAD OR FOOTERS, OR ATTACHED TO 2x6 TREATED LUMBER GROUND SILLS AND PLACED ON COMPACTED STONE, ASPHALT, OR ANY OTHER SMOOTH, SOLID, LEVEL SURFACE. CONSULT YOUR LOCAL CONCRETE CONTRACTOR TO DETERMINE PROPER CONCRETE SPECIFICATIONS FOR YOUR LOCAL SOIL AND WEATHER-RELATED CONDITIONS. THE BEARING SURFACE MUST BE CAPABLE OF SUPPORTING A MINIMUM OF 660 POUNDS PER LINEAR FOOT. TO MEET LOCAL CODES, BLEACHERS WILL NEED TO BE ANCHORED. ANCHORING SYSTEMS FOR ALL SURFACE TYPES ARE AVAILABLE - CONTACT YOUR BLEACHER SALES REPRESENTATIVE FOR MORE INFORMATION.

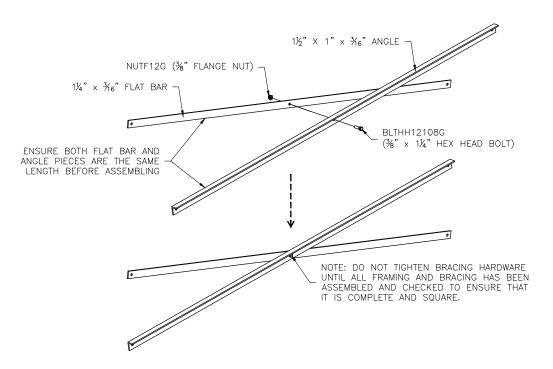
This drawing and all information contained herein is the property of NATIONAL RECREATION SYSTEMS, INC. and is not to be reproduced without express written permission of this manufacturer. We assume no responsibility for unauthorized use of this drawing. National Recreation Systems, Inc. is not responsible for local permits and occupancy requirements

National Recreation Systems, Inc. 1300-D AIRPORT NORTH OFFICE PARK FORT WAYNE, IN 46825

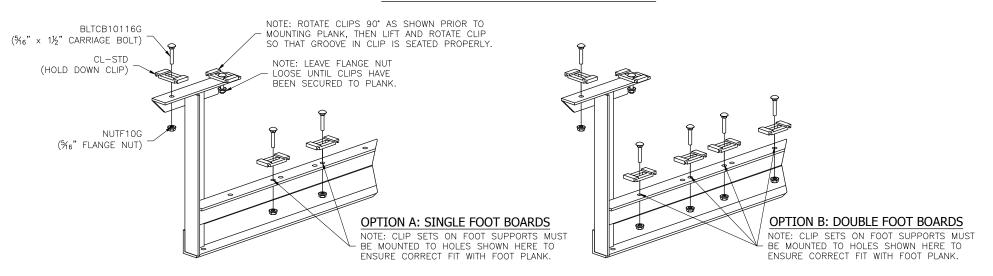
scale: N.T.S.	REVISION:	DRAWN BY:
DATE: 10/20/16		IIVIF
TITLE:	=1 02 51515155	
3 ROW x 2	7'-0" BLEACHER FOUND	ATION PLAN
BLEACHER MODEL #: NR-(0.327ASTD	DRAWING NUMBER:
	30277010	I I

PRE-ASSEMBLE X-BRACE PAIR(S)





ONCE FRAMING IS COMPLETE, PRE-ASSEMBLE CLIP SETS ON BLEACHER FRAMES

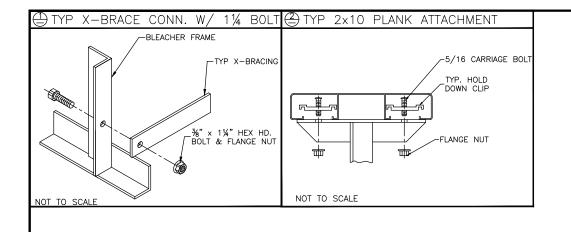


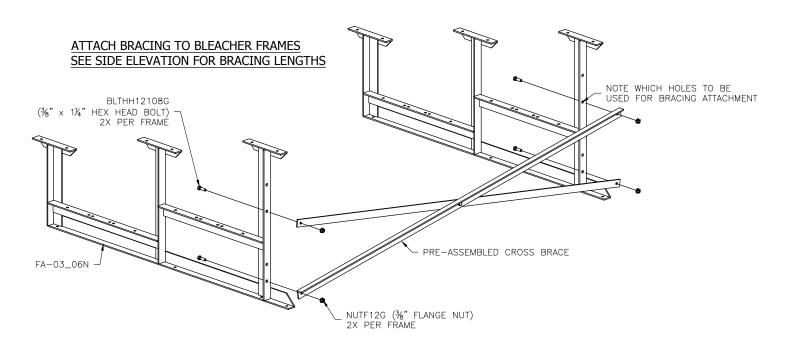
This drawing and all information contained herein is the property of NATIONAL RECREATION SYSTEMS, INC. and is not to be reproduced without express written permission of this manufacturer. We assume no responsibility for unauthorized use of this drawing. National Recreation Systems, Inc. is not responsible for local permits and occupancy requirements.

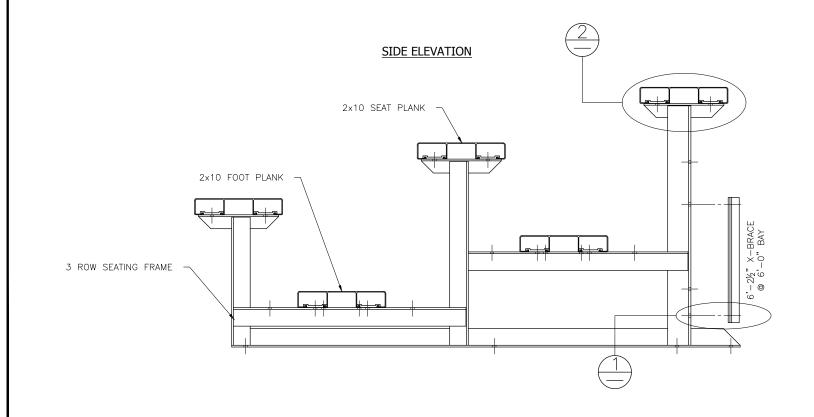
National Recreation Systems, Inc.

1300-D AIRPORT NORTH OFFICE PARK FORT WAYNE, IN 46825

SCALE:		N.I.S.			KEVI	SION:				DRAWN BT:	
DATE:	10	/20/	16							IIVIF	
TITLE:	7		~	27'	0"	EDAMINIC	0.	CLID	CE.	T DDEDADATION	
				2/	-0	FRAMING	α	CLIF	SE	I PREPARATION	
BLEACH	ER N	MODEL #:		NB-	-032	7ASTD				DRAWING NUMBER:	BA. 1
	DATE: TITLE:	DATE: 10 TITLE: 3	DATE: 10/20/ TITLE: 3 ROW	DATE: 10/20/16 TITLE: 3 ROW X BLEACHER MODEL #:	DATE: 10/20/16 TITLE: 3 ROW X 27'	DATE: 10/20/16 TITLE: 3 ROW X 27'-0" BLEACHER MODEL #:	DATE: 10/20/16 TITLE: 3 ROW X 27'-0" FRAMING	DATE: 10/20/16 TITLE: 3 ROW X 27'-0" FRAMING &	DATE: 10/20/16 TITLE: 3 ROW X 27'-0" FRAMING & CLIP	DATE: 10/20/16 TITLE: 3 ROW X 27'-0" FRAMING & CLIP SE	DATE: 10/20/16 IITLE: 3 ROW X 27'-0" FRAMING & CLIP SET PREPARATION BLEACHER MODEL #: DRAWING NUMBER:



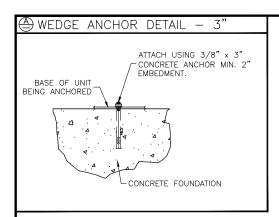




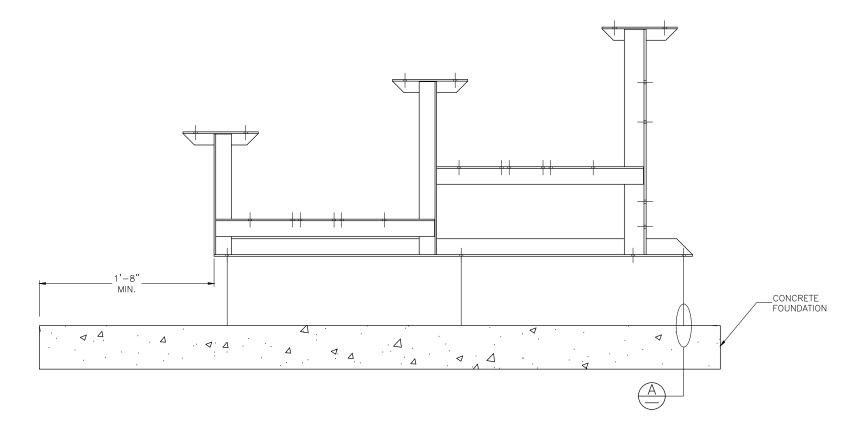
This drawing and all information contained herein is the property of NATIONAL RECREATION SYSTEMS, INC. and is not to be reproduced without express written permission of this manufacturer. We assume no responsibility for unauthorized use of this drawing. National Recreation Systems, Inc. is not responsible for local permits and occupancy requirements.

National Recreation Systems, Inc. 1300-D AIRPORT NORTH OFFICE PARK FORT WAYNE, IN 46825

SCALE: N.T.S. DATE: 10/20/16	REVISION:	DRAWN BY:
TITLE: 10 ROV	X 27'-0" FRAMING	ASSEMBLY
BLEACHER MODEL #: NB-(0327ASTD	DRAWING NUMBER: BA.1



(OPTIONAL) ANCHOR BLEACHER TO CONCRETE FOUNDATION *

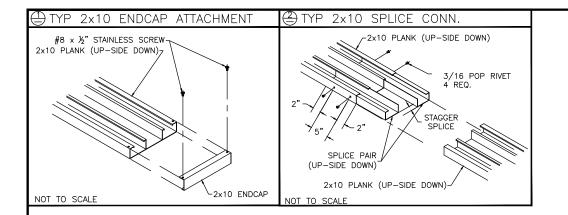


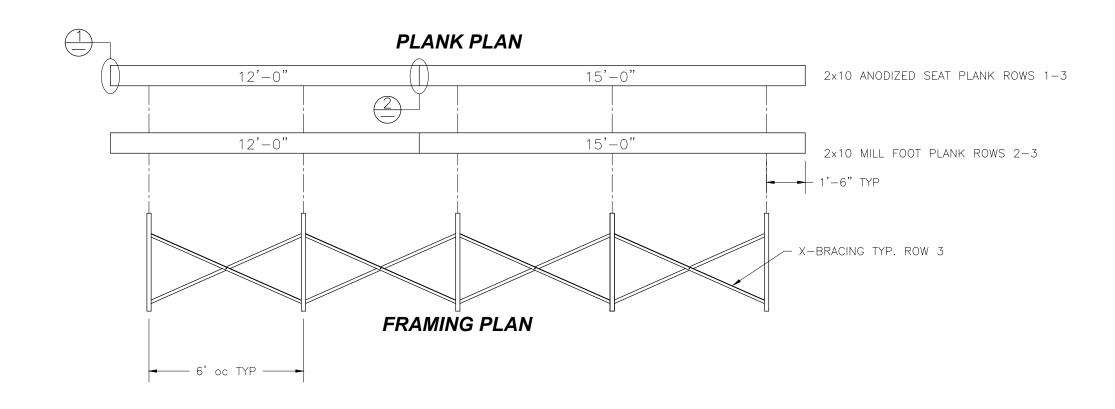
This drawing and all information contained herein is the property of NATIONAL RECREATION SYSTEMS, INC. and is not to be reproduced without express written permission of this manufacturer. We assume no responsibility for unauthorized use of this drawing. National Recreation Systems, Inc. is not responsible for local permits and occupancy requirements

National Recreation Systems, Inc. 1300-D AIRPORT NORTH OFFICE PARK FORT WAYNE, IN 46825

SCALE: N.T.S. DATE: 10/20/16	REVISION:	DRAWN BY: IMP
TITLE: 3 RO'	W CONCRETE ANCHORING	PLAN
BLEACHER MODEL #: NB-	0327ASTD	DRAWING NUMBER: AP.1

* CONCRETE WEDGE ANCHORS NOT INCLUDED WITH ALL UNITS. IF USING OTHER ANCHORING SYSTEM, SKIP THIS STEP AND REFER TO INSTRUCTIONS SPECIFIC TO THE ANCHORING SYSTEM PURCHASED FOR YOUR UNIT. SEE PRINT FP.1 (INCLUDED IN THIS PACKET) FOR GENERAL CONCRETE FOUNDATION SPECIFICATIONS.





This drawing and all information contained herein is the property of NATIONAL RECREATION SYSTEMS, INC. and is not to be reproduced without express written permission of this manufacturer. We assume no responsibility for unauthorized use of this drawing. National Recreation Systems, Inc. is not responsible for local permits and occupancy requirements.

National Recreation Systems, Inc. 1300-D AIRPORT NORTH OFFICE PARK FORT WAYNE, IN 46825

		· ·
SCALE: NITC	REVISION:	DRAWN BY:
14.1.5.		I IMP
DATE: 10/20/16		I IMP
10/20/10		
TITLE		

3 ROW x 27'-0" BLEACHER PLANK & FRAMING PLAN BLEACHER MODEL #: NB-0327ASTD