NB-0415ALRPRF

NON ELEVATED 4 ROW x 15'-0" BLEACHER

National Recreation Systems, Inc.

1300-D AIRPORT NORTH OFFICE PARK FORT WAYNE, IN 46825

CS.1 — COVER SHEET

TD.1 — BLEACHER SEATING PLAN

FP.1 — FOUNDATION PLAN

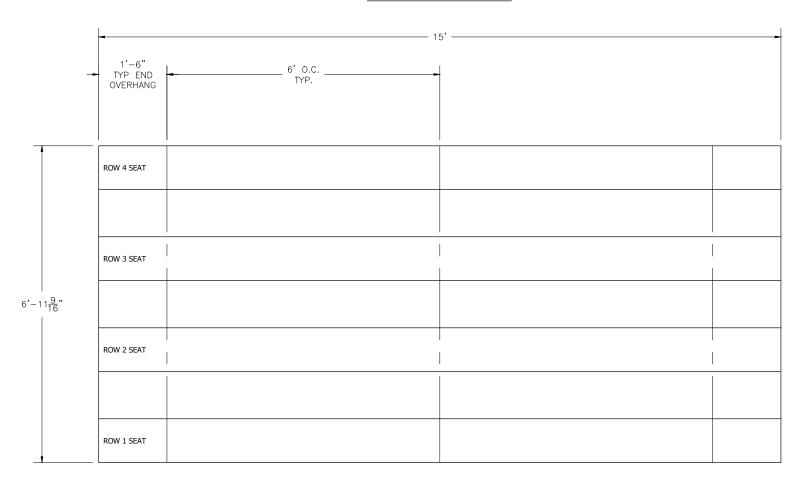
BA.1 — BLEACHER FRAMING & CLIP PRE—ASSEMBLY

BA.2 — BLEACHER ASSEMBLY

AP.1 — ANCHORING PLAN

PF.1 — PLANK & FRAMING PLAN

BLEACHER TOP VIEW



 SECTION
 GROSS
 ACTUAL NO. OF NET

 LENGTH
 SEATS
 SEATS
 ROWS
 SEATS

 15
 10.00
 10.00
 4
 40

 NET SEATS
 40

 WHEEL CHAIR SPACES
 0

 TOTAL NET SEATING CAPACITY
 40

 (BASED ON 18" PER SEAT)

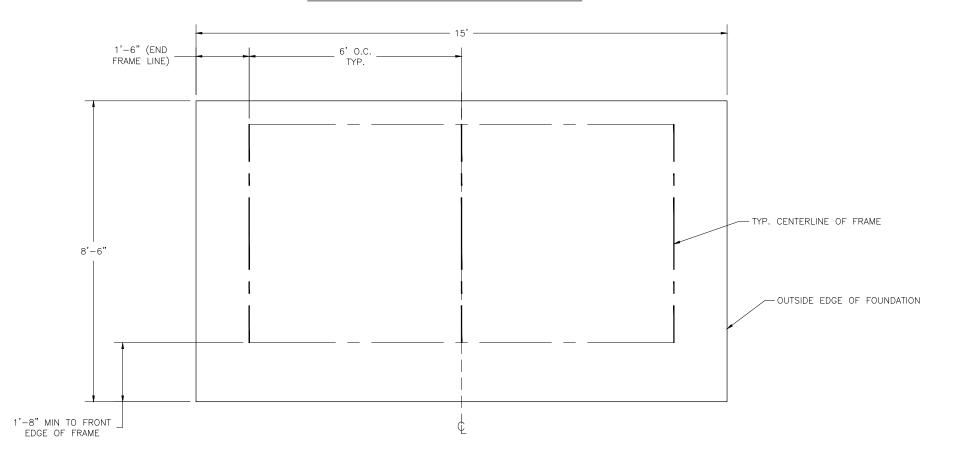
This drawing and all information contained herein is the property of NATIONAL RECREATION SYSTEMS, INC. and is not to be reproduced without express written permission of this manufacturer. We assume no responsibility for unauthorized use of this drawing. National Recreation Systems, Inc. is not responsible for local permits and occupancy requirements.

National Recreation Systems, Inc.

1300-D AIRPORT NORTH OFFICE PARK FORT WAYNE, IN 46825

L	SCALE: N.T.S. DATE: 11/23/16	REVISION:	DRAWN BY: IMP
	TITLE: 4 ROW x	15'-0" BLEACHER SEAT	TING PLAN
	BLEACHER MODEL #: NB-04	15ALRPRF	DRAWING NUMBER:

LOCATE FRAMES ON FOUNDATION



* MINIMUM FOUNDATION AREA SHOWN. DEPENDING ON LOCAL SOIL CONDITIONS, BLEACHER CAN BE INSTALLED ON A CONCRETE PAD OR FOOTERS, OR ATTACHED TO 2x6 TREATED LUMBER GROUND SILLS AND PLACED ON COMPACTED STONE, ASPHALT, OR ANY OTHER SMOOTH, SOLID, LEVEL SURFACE. CONSULT YOUR LOCAL CONCRETE CONTRACTOR TO DETERMINE PROPER CONCRETE SPECIFICATIONS FOR YOUR LOCAL SOIL AND WEATHER-RELATED CONDITIONS. THE BEARING SURFACE MUST BE CAPABLE OF SUPPORTING A MINIMUM OF 660 POUNDS PER LINEAR FOOT. TO MEET LOCAL CODES, BLEACHERS WILL NEED TO BE ANCHORED. ANCHORING SYSTEMS FOR ALL SURFACE TYPES ARE AVAILABLE - CONTACT YOUR BLEACHER SALES REPRESENTATIVE FOR MORE INFORMATION.

This drawing and all information contained herein is the property of NATIONAL RECREATION SYSTEMS, INC. and is not to be reproduced without express written permission of this manufacturer. We assume no responsibility for unauthorized use of this drawing. National Recreation Systems, Inc. is not responsible for local permits and occupancy requirements.


National Recreation Systems, Inc. 1300-D AIRPORT NORTH OFFICE PARK FORT WAYNE, IN 46825

SCALE: N.T.S. DATE: 11/23/16	REVISION:	DRAWN BY: IMP
TITLE:		

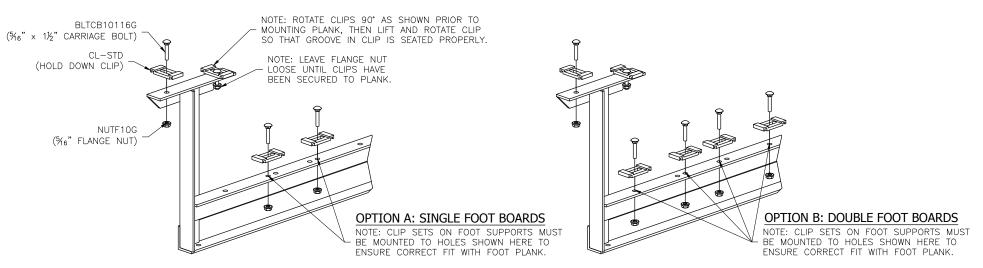
4 ROW x 15'-0" BLEACHER FOUNDATION PLAN BLEACHER MODEL #:

DRAWING NUMBER: NB-0415ALRPRF

PRE-ASSEMBLE X-BRACE PAIR(S)



ONCE FRAMING IS COMPLETE, PRE-ASSEMBLE CLIP SETS ON BLEACHER FRAMES



This drawing and all information contained herein is the property of NATIONAL RECREATION SYSTEMS, INC. and is not to be reproduced without express written permission of this manufacturer. We assume no responsibility for unauthorized use of this drawing. National Recreation Systems, Inc. is not responsible for local permits and occupancy requirements.

National Recreation Systems, Inc. 1300-D AIRPORT NORTH OFFICE PARK FORT WAYNE, IN 46825

SCALE: N.T.S. REVISION: DRAWN BY: IMP

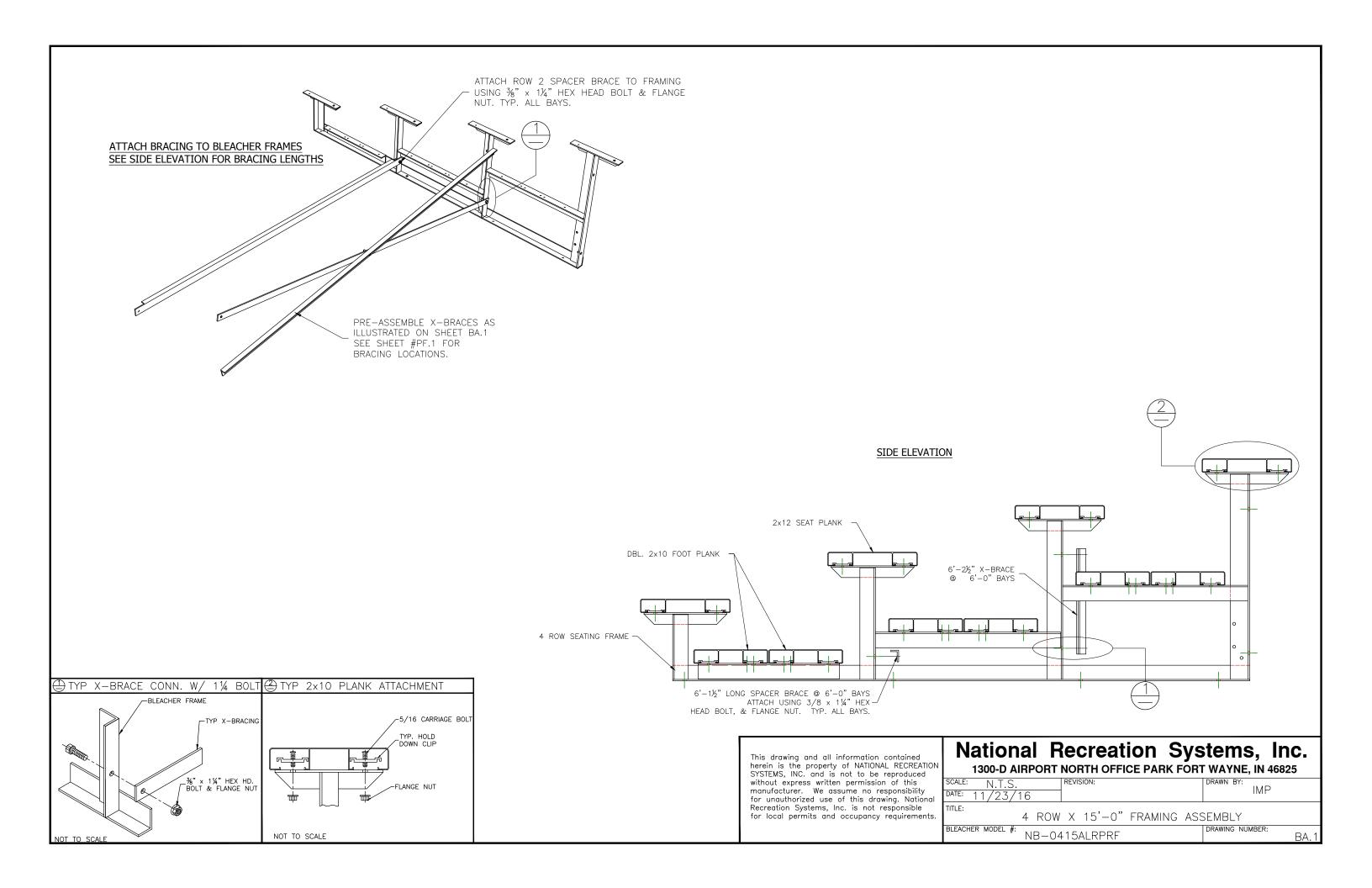
TITLE:

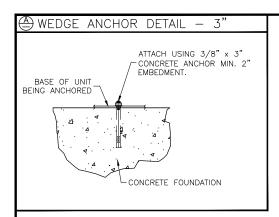
4 ROW X 15'-0" FRAMING & CLIP SET PREPARATION

BLEACHER MODEL #: NB-0415ALRPRF

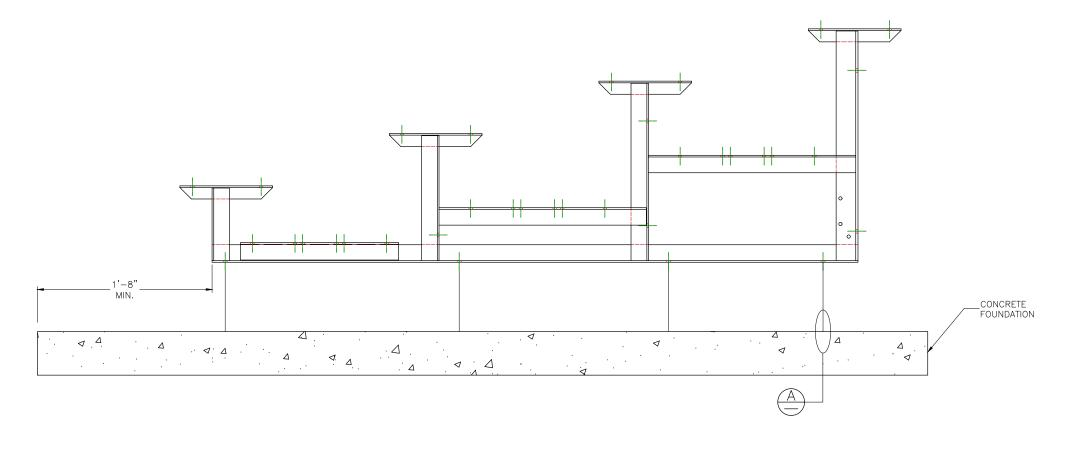
DRAWING NUMBER:

F





(OPTIONAL) ANCHOR BLEACHER TO CONCRETE FOUNDATION *

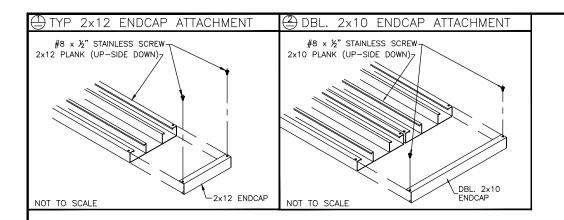


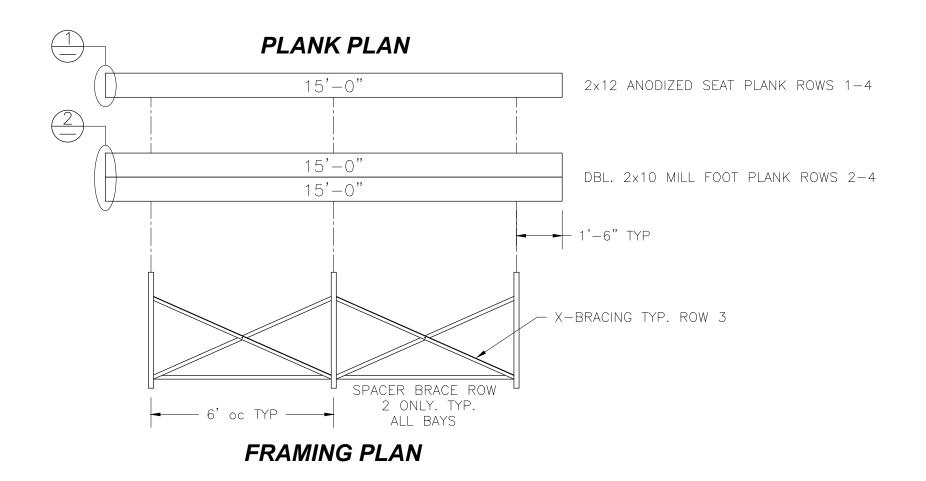
This drawing and all information contained herein is the property of NATIONAL RECREATION SYSTEMS, INC. and is not to be reproduced without express written permission of this manufacturer. We assume no responsibility for unauthorized use of this drawing. National Recreation Systems, Inc. is not responsible for local permits and occupancy requirements.

National Recreation Systems, Inc. 1300-D AIRPORT NORTH OFFICE PARK FORT WAYNE, IN 46825

SCALE: N.T.S. DATE: 11/23/16	REVISION:	DRAWN BY: IMP	
TITLE: 4 ROV	V CONCRETE ANCHORING	PLAN	
BLEACHER MODEL #: NB-04	115ALRPRF	DRAWING NUMBER:	AP.

* CONCRETE WEDGE ANCHORS NOT INCLUDED WITH ALL UNITS. IF USING OTHER ANCHORING SYSTEM, SKIP THIS STEP AND REFER TO INSTRUCTIONS SPECIFIC TO THE ANCHORING SYSTEM PURCHASED FOR YOUR UNIT. SEE PRINT FP.1 (INCLUDED IN THIS PACKET) FOR GENERAL CONCRETE FOUNDATION SPECIFICATIONS.





This drawing and all information contained herein is the property of NATIONAL RECREATION SYSTEMS, INC. and is not to be reproduced without express written permission of this manufacturer. We assume no responsibility for unauthorized use of this drawing. National Recreation Systems, Inc. is not responsible for local permits and occupancy requirements.

National Recreation Systems, Inc.

1300-D AIRPORT NORTH OFFICE PARK FORT WAYNE, IN 46825

-				
SCALE: N	T C	REVISION:	DRAWN BY:	
I N .	1.0.		1	IMD
DATE: 11/0	23/16		I	IMP
11/2	20/10		l	
TITLE:				

4 ROW x 15'-0" BLEACHER PLANK & FRAMING PLAN

BLEACHER MODEL #: NB-0415ALRPRF PRAWING NUMBER: